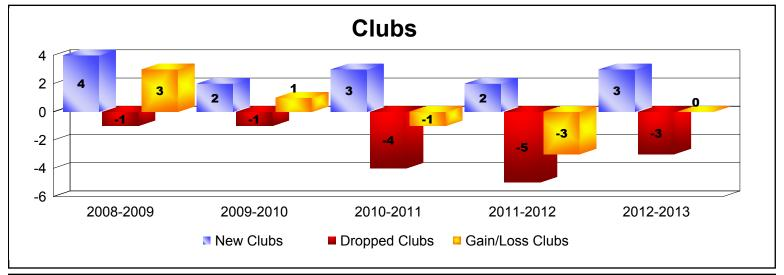
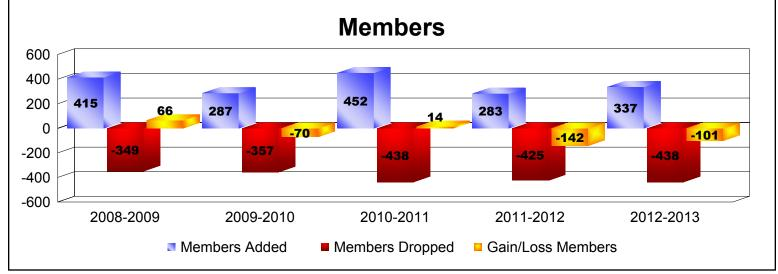
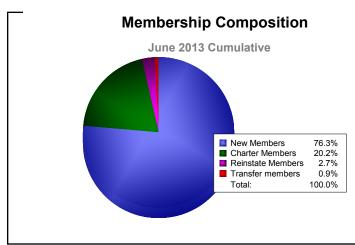
District 354 H

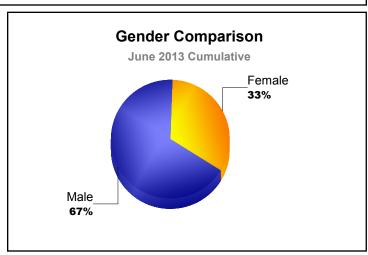
As of June 2013 Cumulative

Year	New Clubs	Dropped Clubs	Gain/ Loss Clubs	New Members	Charter Members	Reinstate Members	Transfer Members	Total Member Added	Total Members Dropped	Gain/ Loss Members
2008-2009	4	-1	3	254	152	3	6	415	-349	66
2009-2010	2	-1	1	234	43	6	4	287	-357	-70
2010-2011	3	-4	-1	331	115	4	2	452	-438	14
2011-2012	2	-5	-3	223	53	6	1	283	-425	-142
2012-2013	3	-3	0	257	68	9	3	337	-438	-101
Average	3	-3	0	260	86	6	3	355	-401	-47









MBR0065 Page 1 of 1 9/12/2013 11:20:22AM